
# ESSENTIAL FACTS





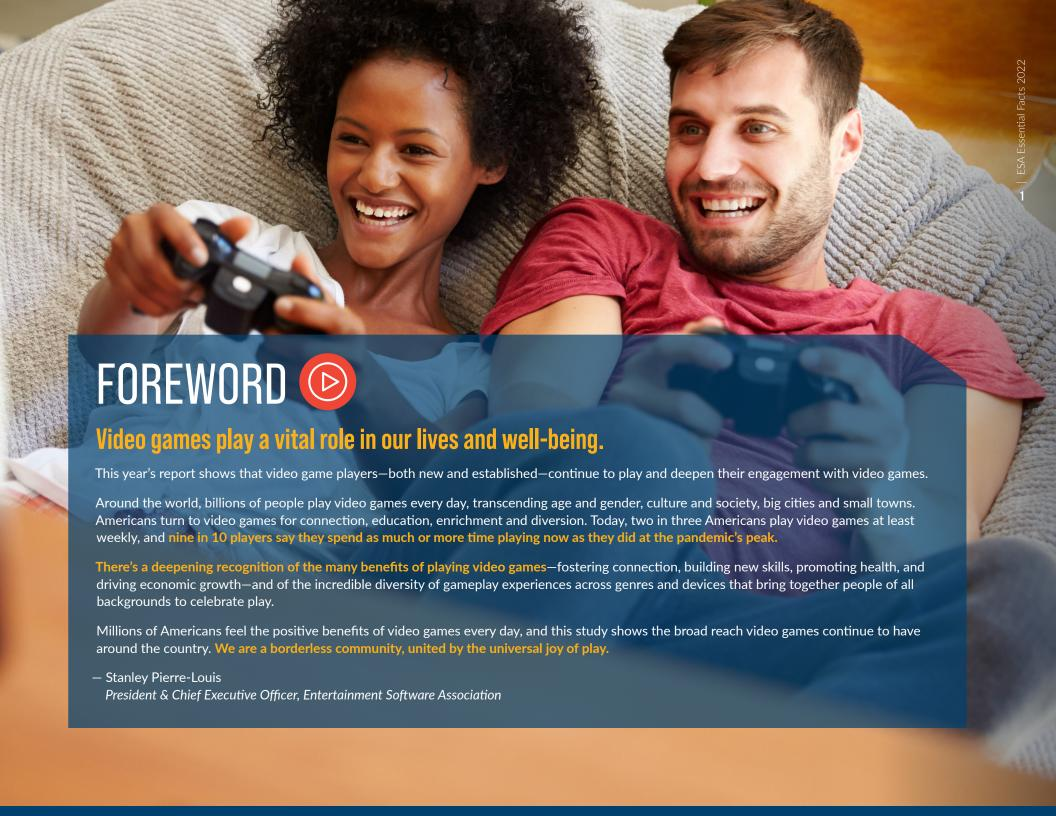


# TABLE OF CONTENTS

Foreword	1
The Video Game Player Community	2
The Benefits of Play	4
Building Community Through Play	6
Player Habits and Preferences	8
Parents, Families and Video Games	12
Profiles of Video Game Players	14
The Video Game Market and Purchasing Habits	20
ESA and Our Partners	24
ESA Members	25

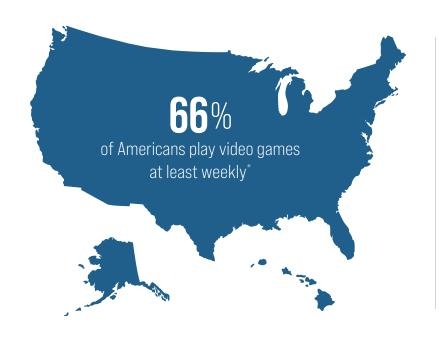
The Entertainment Software Association (ESA) released the 2022 Essential Facts About the Video Game Industry in June 2022. The NPD Group conducted the annual research for ESA in February of 2022 using an online methodology. The study gathered data from approximately 4,000 Americans about their video game playing habits and attitudes (margin of error +/- 2%). The 2022 Essential Facts About the Video Game Industry also includes data provided by the Entertainment Software Rating Board (ESRB), The NPD Group and Sensor Tower. Quotes included in this report are taken from survey responses to open-ended questions. Some quotes have been edited for clarity and/or length.





## THE VIDEO GAME PLAYER COMMUNITY

The video game community is vast and diverse. Two thirds of Americans—people of all ages, races, genders and backgrounds play video games. Video game players are about as likely to be female as male, and the majority of players are over 18.



of American adults (age 18+) play video games

of American kids (under 18) play video games

believe there is a

video game for everyone

There are **215.5 million** active video game players across all ages in the U.S.



**VIDFO GAMF** PLAYERS ACROSS **ALL AGES:** 



48% identify as female **52**% identify as male<sup>†</sup>



**70**% of men and boys play video games

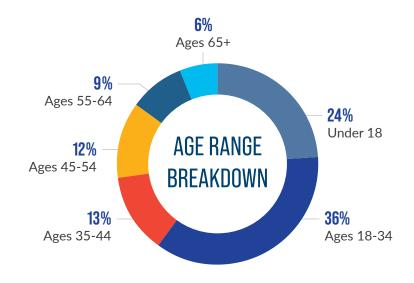


62% of women and girls play video games

<sup>\*</sup> Throughout this report, "video game players" are those that play video games at least an hour a week.

<sup>&</sup>lt;sup>†</sup> Among respondents (18+), 0.97% chose "other" or "prefer not to answer."

## THE VIDEO GAME PLAYER COMMUNITY



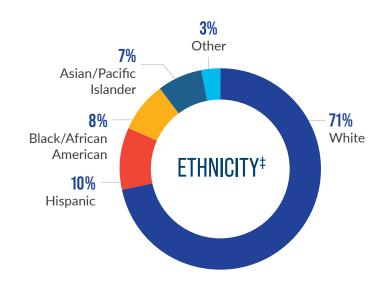
The average video game player is

33 years old

Across all ages,

**76**%

of players are over 18



of Americans have at least one video game player in their household



31% of players have children (under 18) in their household

Video game players are about as likely as non-players to participate in fitness/sports activities (34% for players vs. 37%) and outdoor recreation (24% for players vs. 23%)

Video game players are significantly more likely to participate in creative hobbies than non-players (33% vs. 22%)



I loved the graphics and the endless possibilities of worlds. The storytelling is always amazing, and I love the games where your choices affect the outcome-it's like living a thousand lives in one life."

— a player on what got them into video games

## THE BENEFITS OF PLAY

Video games offer many benefits—fostering connection in person and online, building new skills and ways of thinking, promoting health and driving economic growth. Record numbers of Americans recognize the value of video games in their daily lives.

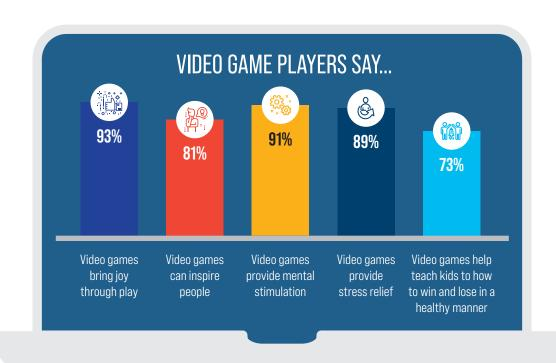


97%

of Americans view games as beneficial in some way

89%

of Americans view games as useful for building skills





**88**% Cognitive skills

86% Creative skills **86**%
Teamwork and collaboration skills

63% Communication skills 61% Leadership skills

## THE BENEFITS OF PLAY

Younger adults (especially 18-24) are more likely to value games for comfort, connection, letting loose and excitement. Older adults (especially 65+) are more likely to value games for "using my brain," passing time, personal time and to improve themselves.





88%

of players agree video games can bring different types of people together



909

of players agree video games can create accessible experiences for people with different abilities



83%

of players say video games create a feeling of community




**73**%

of parents say video games were a much-needed break for their child during the pandemic



—a player on what got them into video games



## BUILDING COMMUNITY THROUGH PLAY

The vast majority of video game players play with others, including friends, family and partners. The number of Americans who have formed new relationships or deepened existing relationships through video games continues to grow.



play with others online or in-person (up from 77% in 2021 and 65% in 2020)



Players spend an average of 13 hours a week playing video games



41% of that time is spent playing with others (25% online multiplayer, 16% in-person multiplayer)

### **VIDEO GAME PLAYERS PLAY WITH:**
















They bring my significant other and I closer together. We have bonded over our love of a few of our games."

- a player on what got them into video games

## BUILDING COMMUNITY THROUGH PLAY



83%

of players say games introduce people to new friendships and relationships (up from 78%)



61%

of players agree video games have helped them stay connected to friends/family (up from 53%)



**72**%

of players see benefits of games for existing relationships



46%

of players have met a good friend, spouse, or significant other through video games (up from 42%)



**55**%

of players say video games have helped them develop deeper relationships with others



**89**%

of players see benefits of games for new relationships



61%

of players have met people through video games they otherwise would not have met (up from 54%)



**78**%

of players agree video games promote social interaction



**67**%

of parents agree video games helped their child connect with friends and family during the pandemic



## PLAYER HABITS AND PREFERENCES

High levels of video game engagement that began during the pandemic are holding, with nine in 10 players saying they spend as much or more time playing now as they did at the pandemic's peak. Players continue to value the diverse spectrum of video game genres and devices, with puzzle games and smartphones leading the way.

## PLAYER HABITS AND PREFERENCES

### PREFERRED DEVICES FOR PLAYING GAMES:



play on smartphones



play on console



play on PC



**26**% play on tablet

play on a VR device



use more than one type of device to play games



36% play on mobile and console



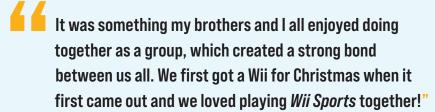
32% play on mobile and PC



**23**% play on PC and console



play on mobile, PC and console



- a player on what got them into video games



### PLAYER HABITS AND PREFERENCES

### **REASONS FOR PLAYING:**



**65**% Puzzle

(e.g., Tetris, Candy Crush Saga)



Arcade & Other (e.g., Pac-Man, Super Mario Party, Just Dance)



46%

Skill & Chance (e.g., Solitaire, Bingo)



Action (e.g., Legend of Zelda, Uncharted)



Shooter (e.g., Call of Duty, Halo)



Simulation (e.g., The Sims, Animal Crossing)



**RPG & Narrative** (e.g., The Witcher, Skyrim)



40%

Strategy (e.g., XCOM, Clash Royale)



38%

Racing & Vehicle Simulation (e.g., Forza, Microsoft Flight Simulator)



30%

**Fighting** (e.g., Street Fighter, Super Smash Bros.)



**Sports** (e.g., Madden NFL, NBA 2K)





AVERAGE TIME SPENT PLAYING **GAMES EACH WEEK: 13 HOURS** 

(UP 7% FROM 12 HOURS PER WEEK IN 2021)

**22**% play 1-3 hours a week

**78**% play 3+ hours a week

**53**% play 7+ hours a week

## PLAYER HABITS AND PREFERENCES

### **GAME PREFERENCES BY PLATFORM**

### SMARTPHONE PLAYERS





**71**% Puzzle

60% Arcade

### **GAME CONSOLE PLAYERS**





68% Arcade

**61**% Action

**PC PLAYERS** 



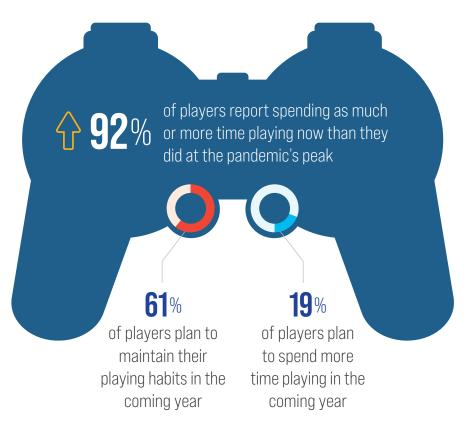


Puzzle



61%

Arcade





### They help me keep my mind sharp."

— a player on the benefits of video games

## PARENTS, FAMILIES AND VIDEO GAMES

Parents value and use the tools the industry has created to foster positive, safe and inclusive online experiences for all players. More than eight in 10 parents are aware of ratings from the Entertainment Software Rating Board (ESRB), which assigns age and content ratings for video games and apps to help parents and caregivers decide which are appropriate for their family.

### AMONG PARENTS WITH CHILDREN WHO PLAY VIDEO GAMES§

of parents are aware of the ESRB ratings

75% regularly use ESRB ratings



of parents use parental control settings on at least one of their child's game devices



### **ESRB RATING DATA§**

Of the 4,839 ratings assigned by the ESRB to physical and downloadable console games in 2021:



**50**% received an E (Everyone) rating



16% received an E+ (Everyone 10+) rating



**22**% received a T (Teen) rating



12% received an M (Mature) rating

### MOST PARENTS HAVE HOUSEHOLD RULES FOR VIDEO GAMES§

92% require their children to obtain permission to make in-game purchases

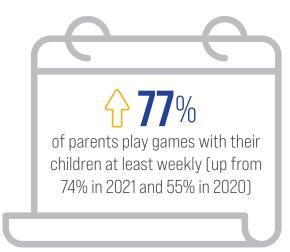
say their children must secure permission before playing a new game

**79**% have screen time rules for playing video games such as specific time of day or how long their children can play (or both)

say their children must get a parent's permission to communicate with others online

## PARENTS, FAMILIES AND VIDEO GAMES

Parents overwhelmingly agree that video games offer important benefits for children, including for education and development.





### **MORE THAN JUST FUN:**

86% of parents agree that video games can be educational

88% of parents agree that video games help develop teamwork and collaboration skills

91% of parents agree that video games help develop problem-solving skills and 80% agree video games help develop communication skills

> 81% of parents agree that video games help teach kids how to win and lose in a healthy manner

### TOP REASONS FOR PLAYING WITH THEIR CHILDREN:

66%

It's fun for all of us

Video games are a great way for the family to spend time together



**56**%

It's a good opportunity for me to socialize with my child

My child asks me to



My mom started playing Atari in the 80s with us kids and we've been playing ever since."

— a player on what got them into video games

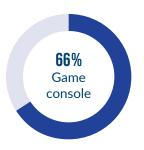




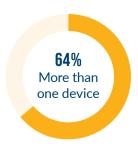
## PROFILES OF VIDEO GAME PLAYERS

In this age group, men spend a slightly higher percentage of their playtime (52%) playing with others than do women (44%).

### PLAY ON:







### PREFERRED GAME GENRES:



Arcade & Other



Puzzle & Action



Shooter

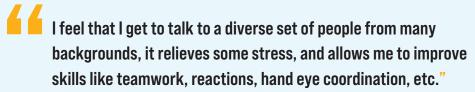




64% play with friends



84% play for 3+ hours a week



- a player on the benefits of video games

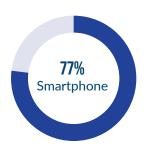


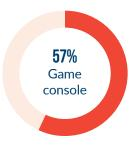
## **AGES**

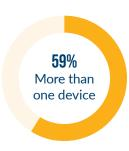
## PROFILES OF VIDEO GAME PLAYERS

In this age group, slightly more men (62%) than women (57%) say they play games to have fun. Women are slightly more likely (56%) to say they play to unwind and relax than men (51%).

### PLAY ON:







### PREFERRED GAME GENRES:



69% Puzzle



Arcade & Other



Skill & Chance



89% play with others



48% play with their children



75% play for 3+ hours a week

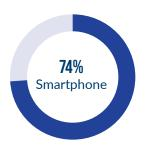


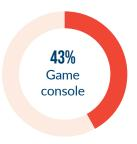
I received a Nintendo entertainment system for Christmas when I was a child. I had so much fun with the Legend of Zelda on Saturday mornings."

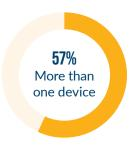
— a player on what got them into video games

The top game genre for women in this age group is the puzzle genre, with 53% of women reporting they play puzzle games. Skill and chance games are the second most popular genre for women (42%). For men, sports games are the most popular (34%) with several other genres (action, puzzle, shooter, strategy and RPGs) played by about a guarter of men in this group.

### PLAY ON:







### PREFERRED GAME GENRES:



**74**% Puzzle



Arcade & Other



Skill & Chance



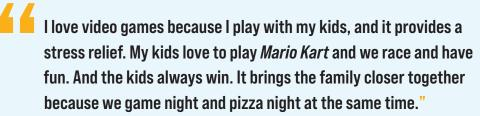
75% play with others



30% play with their spouse/ significant other



 $\frac{710}{100}$  play for 3+ hours a week



- a player on the benefits of video games

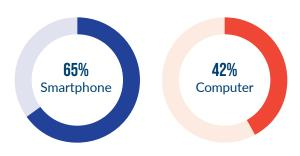


### AGES 55-64

## PROFILES OF VIDEO GAME PLAYERS

For both men and women in this group, more than three guarters (78%) say that video games create a feeling of community. More than half of men (58%) and nearly two-fifths of women (39%) in this age group say they spend time with people they otherwise would not have because of video games.

### PLAY ON:



### PREFERRED GAME GENRES:



**76**% Puzzle



Skill & Chance



Arcade & Other



66% play with others



43% play with online-only friends



71% play for 3+ hours a week



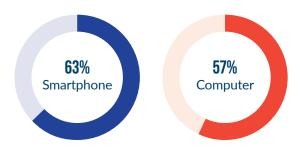
They are a great way to pass the time, and I get to interact with people I would have never known."

— a player on the benefits of video games

## PROFILES OF VIDEO GAME PLAYERS

More players over 65 say they play to "use my brain" than any other age group (68%). For men, two thirds also play to have fun (67%) and pass time (66%). Women also play to pass time (70%) and to unwind and relax (66%).

### PLAY ON:



### PREFERRED GAME GENRES:



82%

Puzzle



Skill & Chance



Arcade & Other



56% play with others



% play with family members



71% play for 3+ hours a week



- a player on the benefits of video games



# THE VIDEO GAME MARKET AND PURCHASING HABITS

### TOP GAMES IN THE U.S. IN 2021§§







Call of Duty: Vanguard	1	Candy Crush Saga
Call of Duty: Black Ops: Cold War	2	Roblox
Madden NFL 22	3	Coin Master
Pokémon: Brilliant Diamond/Shining Pearl†††	4	Garena Free Fire
Battlefield 2042	5	Pokémon GO
Marvel's Spider-Man: Miles Morales	6	Genshin Impact
Mario Kart 8 <sup>†††</sup>	7	Homescapes
Resident Evil: Village	8	Lords Mobile: Tower Defense
MLB: The Show 21 <sup>§§§</sup>	9	Call of Duty: Mobile
Super Mario 3D World <sup>†††</sup>	10	Clash of Clans
Far Cry 6	11	Candy Crush Soda Saga
FIFA 22	12	State of Survival
Minecraft	13	Bingo Blitz
Animal Crossing: New Horizons †††	14	PUBG Mobile
NBA 2K22†††	15	Gardenscapes
Assassin's Creed: Valhalla	16	RAID: Shadow Legends
Super Smash Bros. Ultimate†††	17	Project Makeover
Back 4 Blood	18	Slotomania
Mortal Kombat 11	19	Jackpot Party
Forza Horizon 5	20	Fishdom

## TOTAL IN 2021:§§ **\$60.4 billion**



Content



\$6.1 billion Hardware



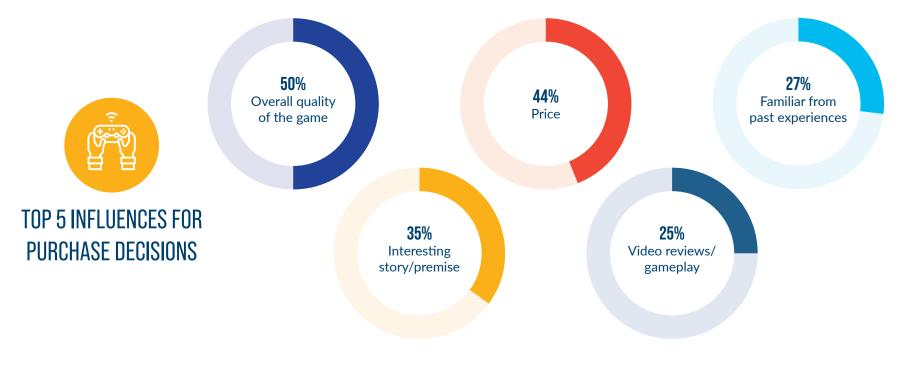
\$2.7 billion
Accessories

TOTAL IN 2020: **\$56.1 billion** 

TOTAL IN 2019: **\$43.4 billion** 

- Source: The NPD Group/Retail Tracking Service/Digital Games
- \*\*\* Mobile data provided by Sensor Tower
- ††† Digital sales not included
- §§§ Xbox digital sales not included

## THE VIDEO GAME MARKET AND PURCHASING HABITS



86% of players report paying attention to review scores

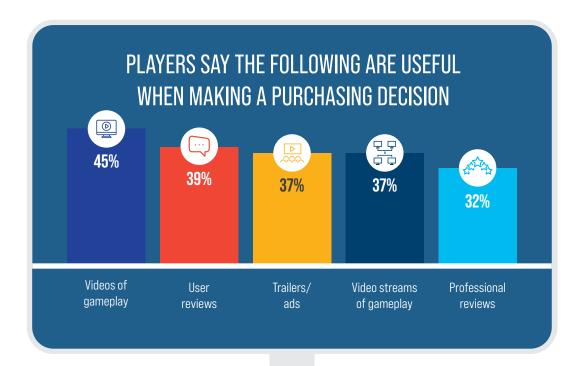




MINIMUM REVIEW SCORE CONSIDERED



# THE VIDEO GAME MARKET AND PURCHASING HABITS





**67**%

of players make in-game purchases at least a few times a year **45**%

of players report accessing games via a subscription (gaming library, console online membership, or title-specific subscriptions) 60%

of players have accessed a free-to-play game in the last year



## ESA AND OUR **PARTNERS**



### Entertainment Software Association | TheESA.com | @TheESA

The Entertainment Software Association (ESA) serves as the voice and advocate for the U.S. video game industry. Its members are the innovators, creators, publishers and business leaders that are reimagining entertainment and transforming how we interact, learn, connect and play. The ESA works to expand and protect the dynamic marketplace for video games through innovative and engaging initiatives that showcase the positive impact of video games on people, culture and the economy. For more information, visit the ESA's website or follow the ESA on Twitter.

### ESA Foundation | ESAFoundation.org | @ESA Foundation

The ESA Foundation awards scholarships to the next generation of industry innovators and supports schools and non-profits that leverage interactive entertainment technology to create meaningful opportunities for America's youth. It seeks to harness the power of the video game industry to create positive social impact and supports geographically diverse projects and programs benefitting grantees of all ages, races and genders.

### **Entertainment Software Rating Board** | **ESRB.org** | **@ESRBRatings**

The Entertainment Software Rating Board (ESRB) is the non-profit, self-regulatory body for the video game industry that assigns age and content ratings to video games and mobile apps to help parents decide which are appropriate for their family. ESRB also ensures companies responsibly market their products, as well as protect their users' privacy.

### The NPD Group | npd.com | @NPDGroup

NPD offers data, industry expertise, and prescriptive analytics to help our clients grow their businesses in a changing world. Over 2,000 companies worldwide rely on us to help them measure, predict, and improve performance across all channels, including brick-andmortar, e-commerce, and B2B. We have services in 19 countries worldwide, with operations spanning the Americas, Europe, and APAC. Practice areas include apparel, appliances, automotive, beauty, books, B2B technology, consumer technology, e-commerce, fashion accessories, food consumption, foodservice, footwear, home, home improvement, juvenile products, media entertainment, mobile, office supplies, retail, sports, toys, and video games.

## ESA MEMBERS



505 Games US

Activision Blizzard

**BANDAI NAMCO Entertainment America** 

Capcom USA

CI Games

Disney

**Electronic Arts** 

**Epic Games** 

**Gearbox Publishing** 

GungHo Online Entertainment America

Kalypso Media USA

Koch Media

Konami of America

Legends of Learning

Marvelous USA (XSEED Games)

Microsoft Corporation

Natsume

**NCSOFT** 

Nexon America

Nintendo of America

**NVIDIA** Corporation

**Riot Games** 

Sega of America

Six Foot

Sony Interactive Entertainment

Square Enix

Take-Two Interactive Software

Tencent America

Ubisoft

Warner Brothers Entertainment Group

Wizards of the Coast



## To learn more, visit TheESA.com, email info@theESA.com and follow us on Twitter @theESA

TheESA.com

@E3

@theESA

@ESA\_Foundation

@ESRBRatings

